

V200 SERIES POSITIONERS

Innovative Positioners - Excellent Performance yet Simple Design.

IN A SINGLE COMPACT AND RUGGED HOUSING

The V200 incorporates the flexibility of converting from a pneumatic unit to several versions of an electropneumatic unit, and has the ability to add position feedback in a matter of minutes. All-in-one compact and rugged housing allows maximum flexibility and versatillity.

The rugged Nema 4X includes IP 66 die cast aluminum housing, versatile polyester coating, optional Tufram or Nickel coatings, low -58F or high +325F temp options, and standard features like external zero and span adjustment. Also this unit expands the VAC offering to cover this "all-in-one" market for positioners. Add to this the excellent performance yet simple design, and the combination equals a real value.

A product that offers it "all" and in one compact, simple, housing.

V200 Benefits

- Compact Design
- Quality Components = rugged and accurate performance
- External zero and span, complete calibration adjustment without removing cover
- Easily maintain all key components
- Clear, visible indicator with arrow indicator standard optional beacon
- Field changeable to any I/P option

Technical Specifications:

Positioners:	V200P	V200E & -IS	V200-EX	V200-FF
Input Signal	3-15 PSI	4-20 mA	4-20 mA	4-20 mA
Supply Pressure	20-145 PSI	20-145 PSI	20-145 PSI	20-100 PSI
Linearity Pressure	<0.7% f.s.	<1.0% f.s.	<0.8% f.s.	<1.2% f.s.
Hysteresis	<0.4% f.s.	<0.6% f.s.	<0.5% f.s.	<0.9% f.s.
Repeatability	<0.3% f.s.	<0.5% f.s.	<0.4% f.s.	<0.8% f.s.
Weight	3.2 lbs	3.8 lbs	5.3 lbs	5.4 lbs
Temperature Range	-40 to 185°F	-40 to 185°F	-40 to 185°F	-20 to 158°F
	-40 to 85°C	-40 to 85°C	-40 to 85°C	-20 to 70°C
Low Temp	-58 to 185°F			
	-50 to 85°C			
Extra High Temp (EHT)	-40 to 325°F			
	-40 to 162°C			

Spool/Pilot Valves	Standard/Low Bleed	V200-EX	Super High Gain/High Flow
Air Delivery			
@87 PSI (600 kPa)	28.3 scfm	31.5 scfm	50 scfm
Bleed Rate			
@87 PSI (600 kPa)	<0.2 scfm	0.83 scfm	1.3 scfm
Pressure Gain	240:1	1100:1	1100:1

Air connections	1/4" NPT
Gauges	1/8" NPT
Cable Entry	1/2" NPT
Ingress & Corrosion Protection	NEMA 4X & IP66
Standard Coating	Polyester

Feedback (not rated for EX or IS) Enclosure Nema 4X/IP 66 **General Purpose:**

Plug-in components directly into V200 series positioner housing Can combine switches and 4/20 feedback Conduit connections 1/2" NPT

Operating temp -40 to 185 °F (-40 to +85 °C)

Mechanical Switches:

2-Type: SPDT, V3

Max Load:

Resistive	(Inductive)	Voltage
15 A	(3) A	125/250 VAC
0.25 A	(0.1) A	220 VDC
0.5 A	(0.2) A	110 VDC
8 A	(7) A	24 VDC

Reed Switches 2-Type: SPDT-CO

2-1ypc. 31 D1-CO,	roilli C	
Contact rating:	max 3W	
Voltage:	Switching	max 100 VDC
	Breakdown	min 200 VDC
Current:	Switching	max 0.20 A
	Carry	max 1.3 A
Contact resistance:	0.2 ohms	111dX 1.571
Contact capacitance:	0.3 pF	

4/20 mA Position Feedback:

11 1 000	Duck.	
Volta	ge supply:	7-30 VDC
Outp	ut:	4-20 mA, 2 wire
Loop	Impedance:	max 850 ohms @ 24 VD
Linea	rity error:	< 1.2%
Hyste	eresis:	<0.2%
Temr	. Sensitivity:	<0.1% 10 °F (5.5 °C)

4/20 mA Position Feedback:

Potentiometer-Namur Sensors - Third party stackable EX mounting kits







D400 DIGITAL POSITIONER

The D400 is a microprocessor based "intelligent" instrument that can be mounted to rotary or linear pneumatic actuators for accurate positioner control. This unit, while sophisticated in its accuracy and performance, is simple to mount, calibrate, and with good filtered air and proper maintenance, can provide very accurate and trouble-free service for many years. Available with HART FOUNDATION Fieldbus or Profibus communication, the D400 range of applications and communications meets the latest industry standards. The "efficiencies" of the D400 are not only in its microprocessor-based technology and accuracy, but also in the pneumatic air handling where air consumption is kept to a very minimum.





Features and Benefits:

- · Microprocessor-based valve positioner
- User friendly, menu driven programming with LCD Display-multilingual
- Local push button configuration no handheld device or PC necessary
- · Low air consumption and proven dependable mechanical design
- Modular design available with position feedback, micro switches and "Fail Freeze" options rotary or linear mounting
- Aluminum Housing Nema 4X IP 65 Enclosure Standard Electrostatically dipped varnish with stove-hardened epoxy resin.
- Unique adaptive control feature offers the ability to update valve/actuator package for maximum control without upsetting the process.
- ATEX-FM-CSA-IEC-Ex approvals available

Ordering Codes:

When requesting a quote, the items that can change pricing are: Positioner version, Action, Communication Options-please have this information available for quick and accurate quotation.

Digital Positioner		Action Connec		Connections	S	Spindle		Communications		Options	
Base Model	D400	Single	S	NPT	N	Namur	D1	No Communication	No	Gauge Block w/ Gauges	GB
Intrinsically Safe	D400 IS	Double	D	Metric	G	1/2" Square	D2	Hart	Н	Micro Switches *	S2
- non incendive						3/8" Square	D3	Foundation Fieldbus	FB	4/20 - Transmitter *	4/20
Explosion Proof	D400 EX					Round-Linear	D4	Profibus	PA	Filter Regulator - Coalescing	FRC
						Double "D"	D5			Filter Coalescing	FC
						Linear Standard	Dx			Fail Freeze	FF
										ATEX	A
										ATEX/Gost	G
										PROX - NO	
										PROX - NC	

Example: D400-S-N-D1-H-4/20

D400 Approvals:

The D400 digital positioner has approvals for the below agencies. The details and exact listings associated with these approvals are quite extensive. We have a supplemental document entitled D400 Approval details. We can e-mail or fax you a copy.

All D400 unit enclosures are Nema 4X IP 65, electrostatically dipped in varnish with stove-hardened epoxy resin.

D400 IS	8	Intrinsically safe	D400 ES	Explosion Proof
FM		J.I 30005029 (3610, 3611)	FM	HLC 8/02 3010829
CSA		Certificate 1052414	Intrinsically safe	4X, T5 max 82°C
Non-inc	endive	Enclosure 4X, max 65°C	Non-incendive	4X, T4 max 85°C
ATEX/			Dust Ignition proof	4X, T5 max 82°C
GOST I	Russia		CSA	Certificate 1393820
GOST U	Jkraine	II 2G EEx ib IIC T6	ATEX/	
ATEX		II 2G EEx ib IIC T6	GOST Russia	
		II 2G EEx ia IIC T6	GOST Ukraine	II 2G EEx d II C T4/T5/T6
		II 3G EEx n A II T6	ATEX	II 2G EEx ib IIC T6
		II 2 D IP 6X T 46°C	IECEX	EXIB IIC T6
IECEx		Ex ib IIC T6		

Rotation: 25 - 120 degrees Stroke: 0.4 to 4" (longer strokes - POA) Max Air Supply: 90 psi Connections: 1/4" NPT Air 1/2" NPT Cable

Air Delivery: 6.0 SCFM @ 90 psi Air Consumption: ≤ 0.015 SCFM

Ambient Temperature: -40 to 185°F
Characteristic Curves: Linear, equal%, 1:25, 1:50, 25:1, 50:1 or user configurable with 20 reference points

Characteristic Deviation: $\leq 0.5\%$

Deadband: 0.1%, adjustable to 10%

Resolution (A/D conversion): 16,000 steps

Sample Rate: 20 msec

Seismic Vibration: meets requirements to DIN IEC 68-3-3 Class III for strong and strongest earthquakes

Mechanical Vibration: ≤ 1% up to 10 g and 10....80 Hz

Mounting Orientation: $\leq 0.5\%$ at 90° change

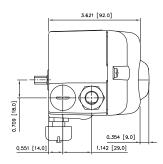
EMI: complies with EMC directive 89/336/EEC as of May 1989 (increased EMI shielding to EN 50082-2 PR as of 11/93)

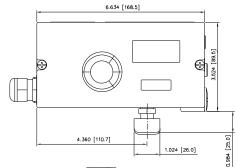


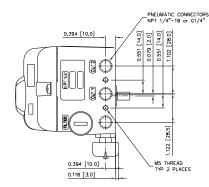


^{*4/20} transmitter and switches are not available on FB and PA Bus units.

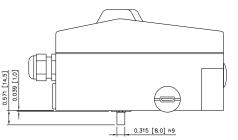
D400 Dimensional Drawings:

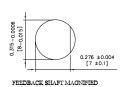




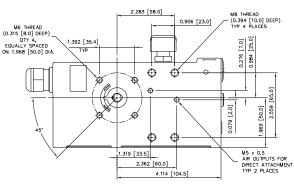




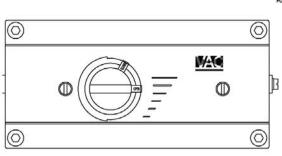




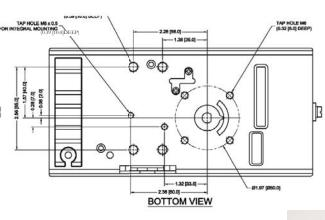


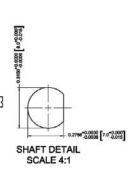


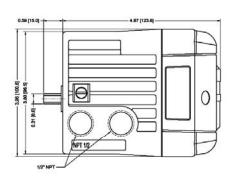
D400, D400 IS

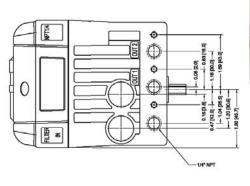


TOP VIEW











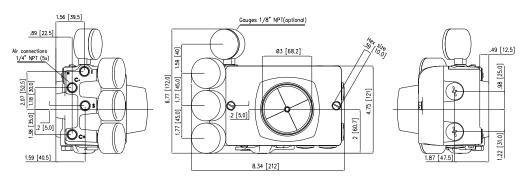
D400 EX

Base Mode	el	Spindle		Front Cove	er	Indicator		Cam		Option
Pneumatic	V200 P	Namur	D1	90° rotation	90	Arrow	A	90°	C1	Contact
Electropneumatic	V200 E	(standard) Contact		60° rotation	60	Standard Beacon/Raised (Black/Yellow)	В	(standard) Contact		Flo-Tite for additional
Explosion Proof	V200 EX	Flo-Tite for		45° rotation	45	Optional Beacon/Raised (Red/Green)	BRG	Flo-Tite for		options
Intrinsically Safe	V200 IS	additional		30° rotation	30			additional		
Fail Freeze	V200 FF	options		Blank scale	00			options		

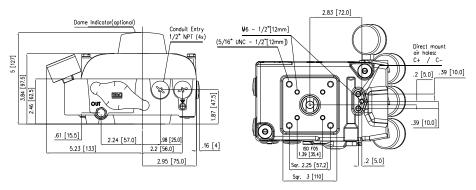
Example: V200E-D1-90-B-C1, Electropneumatic with NAMUR spindle, 90 degree cover, raised indicator, 90 degree cam

V200 Dimensional Drawings:



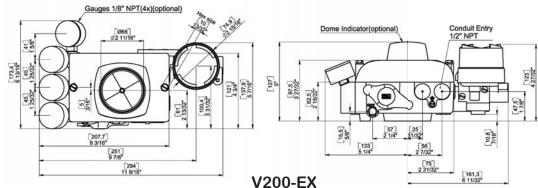






V200P, E, -IS, TUF, NIC, EHT, LT





Approvals - Positioners only

Ratings for hazardous locations:

V200-EX

ATEX-explosion protection 1487X, intrinsically safe EEx ia IIC T4/T5/T6 E121X, flameproof EEx d IIC T4/T5/T6

FM and CSA

Explosion Proof CL I, II Div 1 Grp B-G



Intrinsically Safe CL I-II-III Div 1 Grp A-G CL II Div 1&2 Grp E-G CL III

Nonincendive

CL I Div 2 Grp A-C FM



Temperature Class

Short circuit Ambient Temp Current-max max 140 °F (60 °C) Т6 50 mA T5 60 mA 158 °F (70 °C) T4 60 mA 185 °F (85 °C)

V200-IS (Intrinsically Safe) ATEX

EEx ia IIC T4/T6

FM

CL I Div 1 Grp A B C D

CSA

Ex ia CL 1 Grp A B C D Ex ia CL 1 Div 2 Grp A B C D



Flo-Tite, Inc. 4815 West 5th St. Lumberton, NC 28358

FM

CSA

P. O. Box 1293 Lumberton, NC 28359 Website: www.flotite.com

Tel: (910) 738-8904 Fax: (910) 738-9112 E-mail: flotite@flotite.com